



CRA-36

Auto Creaser

Creasing, perforating and slitting can be performed in one pass.



Features

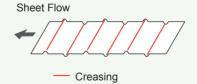
- 1. **Sharp Creasing** Suitable for creasing covers, restaurant menus, shop cards, greeting cards and laminated sheets. The impact creaser avoids cracking on digitally-printed applications.
- 2. **Preparing Perfect Bound Book Covers** Impact creasing helps to prepare high quality perfect bound book covers. Spine, hinge and flap creases can be properly produced by selecting up or down creasing.
- **3. Perforation** The supplied impact perforation unit and the optional rotary perforation unit enables perforation in both directions. Coupons or tickets can be perforated in one pass.
- **4. JDF Workflow** The system can be further enhanced with Horizon's pXnet bindery control system which integrates JDF workflow from upstream devices.





Creasing

Select the up creasing or down creasing. Up to 10 creasing lines can be produced.



Creasing along the fold line

The creasing line can be made along the fold line.

* Creasing only and folding can not be performed.

Parallel Fold Accordion Fold















Double Parallel



Open Gate



Available creasing and perforation patterns.

Covers for Perfect Binding (Creasing Patterns)

A wide variety of covers for perfect binding can be produced.

* Creasing only and folding can not be performed.

Creasing and perforation set up can be done with the intuitive touch screen.







(Spine and Hinge)



Five Lines with Flap (Spine, Hinge and Flap)





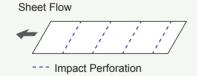


Six Lines with Double Flap (Spine, Hinge and Double Flaps) are built into a compact system. creasing, perforation, slitting and trimming all in one pass.



Impact Perforation

Perforation is available by installing the supplied impact perforation unit.



Perforation can be installed in the creasing section. A wide variety of creasing blades are available for different perforating patterns.



1

Touch Panel

Changeovers including creasing number and up / down crease selection can be done easily at the new high resolution touchscreen. Up to 200 jobs can be stored in memory for easy recall.



2

Reliable Sheet Feeding

Uniquely designed suction belt feeding system enables stable feeding performance even with heavier sheets. An ultrasonic sensor ensures miss or double detection regardless of the print image or thickness of sheets.



3

Sheet Registration

Sheets align to the register guide to ensure straight feeding for accurate creasing. Sheet skew can be adjusted by changing the transport roller pressure on the registration guide.



4

Quality Creasing

The standard equipped creasing unit performs normal creasing, creasing for folding and creasing for covers. Perforation is also available by installing the supplied impact perforation unit.



5

Delivery Section

Creased jobs are delivered on the tray.





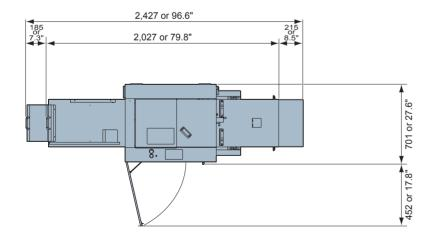
CRA-36 Specifications						
Installation Type	Floor Model					
Sheet Feeding System	Air Suction Feed Belt					
Sheet Size	A COLON	Width x Length Max. 364 x 865 mm or 14.33" x 34.05" Min. 105 x 180 mm or 4.14" x 7.09"				
	For mm version A3, JIS B4, A4, JIS B5					
	For inch version 12"x18", 11"x17", 8.5"x14", 8.5"x11"					
Sheet Weight Range	Normal Paper	80 to 400 gsm				
	Coated Paper (Gloss, Matte)	105 to 400 gsm				
	Laminated Paper	0.2 to 0.5 mm or 0.0079" to 0.0196"				
	The sheet range is limited when the impact perforation unit is used. Normal Paper: 80 to 210 gsm Coated Paper (Gloss, Matte): 105 to 256 gsm					
Feeder Stack Height	Max. 150 mm or 5.90"					
Impact Creasing Mechanism	One set of positive and negative					
Number of Impact Crease Lines	Max. 10 Creasing Lines					
Production Speed	5,000 sheets per hour (A4, short-edge feeding, one creasing line)					
Voltage/Frequency	Single Phase 100 to 120 V, 50 or 60 Hz Single Phase 200 to 240 V, 50 or 60 Hz					
Rated Current	Single Phase 100 to 120 V, 50 or 60 Hz, 7.2 A Single Phase 200 to 240 V, 50 or 60 Hz, 3.0 A Single Phase 115 V, 50 or 60 Hz, 5.7 A					
Machine Dimensions	W2,427 x D701 x H1,043 mm or W95.6" x D27.6" x H41.1"					
Machine Weight	Main Body: 228 kg or 502.2 lb Accessories: 20 kg or 44.1 lb					

Options

Rotary Cutter Unit	The rotary cutter unit performs the perforation which is parallel to the sheet flow, strip trimming and slitting. The rotary cutter unit can be used with the creasing and impact perforation at the same time.				
	CRA-CP : Perforation Kit		Perforation Wheel	2 pcs	
	Sheet Flow		Lower Blade	2 pcs	
			Upper Drive Roller	2 pcs	
	<i>\\</i>	F	Perforation Guide	3 pcs	
	Rotary Perforation	0	O-ring (spare)	4 pcs	
	CRA-ST : Strip trim kit	6	Strip Trim Wheel	2 pcs	
		0	Lower Blade	4 pcs	
	-		Upper and Lower Trim Guidesr	1 each	
	— Strip Trimming		O-ring (spare)	4 pcs	
	CRA-ET : Edge Trim kit		Edge Trim Wheel	2 pcs	
		0	Lower Edge Trim Blade	2 pcs	
	-	0	Drive Roller	2 pcs	
	— Edge trimming		Trim Guide (F/R)	1 each	
		0	O-ring (spare)	4 pcs	
Impact Creasing Unit	One unit is included as a standard option. Creasing units for different width creasing lines are available. (Standard width is 0.8 mm / 0.031") - 1.3 mm / 0.512" (thick) - 2.0 mm / 0.079" (thick)	•	9 9 9	•	

Machine Dimensions (Unit: mm or inch)

Provide 700 mm / 27.6" of space around the machine.



^{*}The machine design and specifications are subject to change without any notice

Horizon

HORIZON INTERNATIONAL, INC.

510 Kuze Ooyabu-cho, Minami-ku, Kyoto, 601-8206, Japan Phone: +81-(0)75-934-6700 Fax: +81-(0)75-934-6708 www.horizon.co.jp

Distributed by



Standard Finishing Systems, 10 Connector Road, Andover, MA 01810 877-404-4460 978-470-1920 Fax 978-470-2771 www.standardfinishing.com