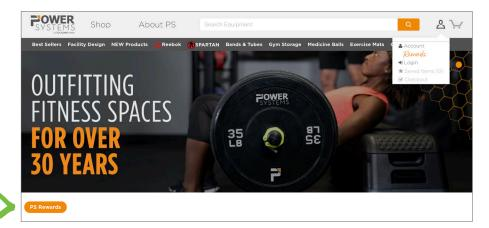
HOW TO SIGN UP

FOR THE PS REWARDS LOYALTY PROGRAM

CLICK on PS
Rewards on
bottom left of
home page



Log in/ Create Account screen

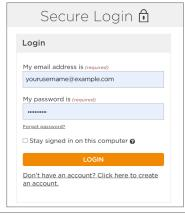


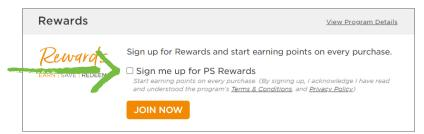
EXISTING CUSTOMERS:

If you have ordered online from us before, click **LOGIN** to PS Account

Login to PS Account

Enter your Power Systems account credentials and click Login





You will then have the option to **CLICK** the box to Sign up for PS Rewards, then click **JOIN NOW**

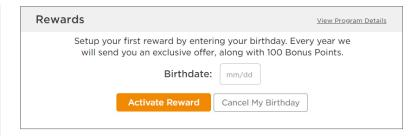
NEW CUSTOMERS:

If you do not have a Power Systems online account, click **CREATE** a PS Account

Create a PS Account

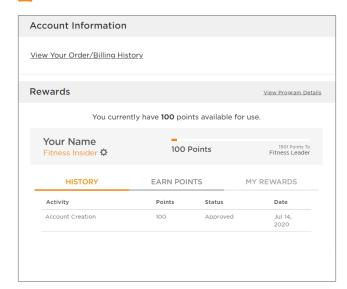
Fill out information and make sure Sign me up for PS Rewards box is checked.
Then click **CREATE ACCOUNT**

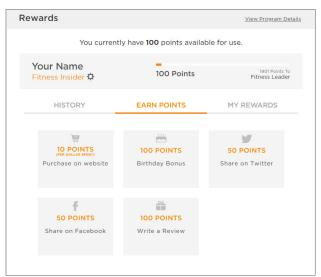
Your Account and Contact Informati	on
Your account information is used to log safe place. *All Fields are Required	gin to the site. Please save your password in a
First Name	Last Name
Email Address	Phone (865) 769-8223
Password	Confirm Password
OK TO Extransions White the state of the s	Sign me up for PS Rewards Start earning points on every purchase. (By signing up lacknowledge I have read and understood the programs Terms & Conditions and Privacy Policy)

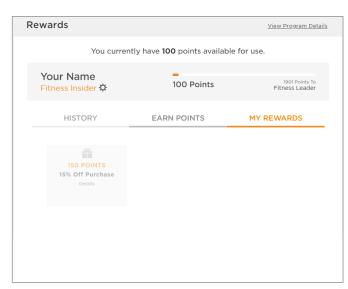


You will see at the top "You have successfully created a new account". Enter month/day of birthday and CLICK ACTIVATE REWARD

Now you're all signed up! Click on HISTORY, EARN POINTS, and MY REWARDS to see more.







You can always go back and access your PS Rewards account by CLICKING THE PERSON ICON in the top right of the website

