

Title: Sound Absorption Test Results

Product: 1" Poly Max

Application: Wall and Ceiling

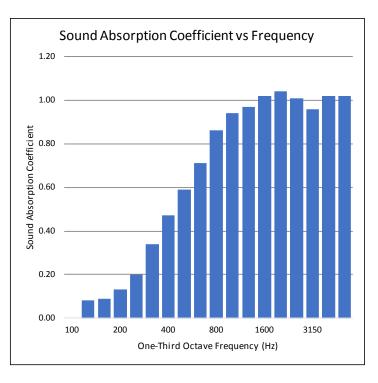
Testing Standard: ASTM C423 A-Mount

Test Date: 10/26/2011

Why this test: This test evaluates a products efficiency of absorbing sound at multiple frequencies. The test simulates the product's acoustical performance with a direct installation on a wall or ceiling.

Test Result Summary: NRC - 0.70; SAA - 0.69

NRC	SAA		
0.70	0.69		
Frequency (Hz)	Absorption Coefficient		
100	0.00		
125	0.08		
160	0.09		
200	0.13		
250	0.20		
315	0.34		
400	0.47		
500	0.59		
630	0.71		
800	0.86		
1000	0.94		
1250	0.97		
1600	1.02		
2000	1.04		
2500	1.01		
3150	0.96		
4000	1.02		
5000	1.02		



Test ID: TCT008105P-1

ASI TEST RESULT DISCLAIMER

ASI makes every effort to ensure the accuracy and reliability of the information provided. Laboratory testing is conducted by independent testing organizations. ASI does not guarantee that field tests or independent tests will not vary.



Stork Twin City Testing Corporation

PROJECT NUMBER: TCT008105P-1

PAGE: 1 of 4

DATE: October 26, 2011

662 Cromwell Avenue Saint Paul, MN 55114

Telephone Toll Free Telefax Website :(651) 645-3601 :(888) 645-TEST :(651) 659-7348 :www.storksmt.com

Investigative Chemistry Non Destructive Testing Metallurgical Analysis Geotechnical Failure Analysis Materials Testing Construction Materials Product Evaluation Welder Qualification

SOUND ABSORPTION TESTING CONDUCTED ON 1" SYNTHETIC FIBERBOARD

Prepared for:

Acoustical Surfaces, Inc

Attn: Mr. Mark Klein 123 Columbia Court North, Suite 201 Chaska, MN 55318

Please contact Acoustical Surfaces, Inc. for information regarding this test 1.800.854.2948

Prepared By:

Reviewed By:

Mathew N. Botz Project Manager

Product Testing Department

Weller ND

(651) 659-7353

John Wegscheider Engineering Technician Product Testing Department



The test results contained in this report pertain only to the samples submitted for testing and not necessarily to all similar products.

This document contains technical data whose export and re-export/re-transfer is subject to control by the U.S. Department of Commerce under the Export Administration Act and the Export Administration Regulations.

The Department of Commerce's prior written approval is required for the export re-export/re-transfer of such technical information to any foreign person, foreign entity or foreign organization whether in the United States or abroad. These commodities, technology or software were exported from the United States in accordance with Export Administration Regulations. Diversion contrary to U.S. Law prohibited.

Information and statements in this report are derived from material, information and/or specifications furnished by the client and exclude any expressed or implied warranties as to the fitness of the material tested or analyzed for any particular purpose or use. This report is the confidential property of our client and may not be used for advertising purposes. This report shall not be reproduced except in full, without written approval of this laboratory. The recording of false, fictitious or fraudulent statements or entries on this document may be punished as a felony under Federal Statues including Federal Law Title I.S. Chapter 43.



Stork Twin City Testing Corporation

PROJECT NUMBER: TCT008105P-1 PAGE: 2 of 4

DATE: October 24, 2011

Noise Reduction Coefficient (ASTM C423-09)

INTRODUCTION:

This report presents the results of sound absorption testing. The test units were submitted by Mr. Mark Klein. This work was completed on October 21, 2011.

This report must not be reproduced except in full with the approval of Stork Twin City Testing Corporation. The data in this report relates only to the items tested.

Stork Twin City Testing Corporation has been accredited by the U.S. Department of Commerce and the National Institute of Standards and Technology (NIST, formerly NBS) under their National Voluntary Laboratory Accreditation Program (NVLAP Lab Code 200046-0) for conducting ASTM C423 test procedures. This report may not be used to claim product endorsement by NVLAP, NIST or any agency of the U.S. Government.

TEST RESULTS SUMMARY:

Noise Reduction Coefficient (NRC)					Test Results		
Test #	Panel Identification	Mounting Type	Weight (lbs)	Weight (psf)	NRC	SAA	
1-1	1" Synthetic Fiberboard	Туре А	45.8	0.6	0.70	0.69	

See 'TEST DATA' section for detailed results.



Stork Twin City Testing Corporation

PROJECT NUMBER: TCT008105P-1 PAGE: 3 of 4

DATE: October 24, 2011

SPECIMEN DESCRIPTION: (Also see "Test Results")

The specimens were identified by Acoustical Surfaces Inc. The specimens were identified as '1" Synthetic Fiberboard'. The panels measured 23-3/4" x 47-7/8" x 1" and weighed 5-lbs per panel.

TEST PROCEDURE

Sound Absorption Test

ASTM C 423-09," Sound Absorption and Sound Absorption Coefficient by the Reverberation Room Method", was followed in every respect. The panels were tested in Type A mount.

NRC was calculated by rounding the sound absorption coefficients for 250, 500, 1000 and 2000 Hz to the nearest 0.05. SAA was calculated by rounding the sound absorption coefficients for the twelve frequencies from 200 Hz to 2500 Hz to the nearest 0.01.

TEST EQUIPMENT:

<u>Manufacturer</u>	Model Description	<u>S/N</u>	
NI-ATS Norsonic BSWA (Source Rm) GRAS (Term Rm)	Sound Measuring System Rotating Microphone Boom Pressure Condenser Microphone Pressure Condenser Microphone	NI-92374-ATS NOR265 MP253 40AD	TCT102709.2 450007 19220-1244

REMARKS:

The test sample will be retained for a period of **10-days** and then discarded unless notified by the client.

F:\Product\MMFILES\MNB\2011 REPORTS MNB\8105-ASI-1.doc



Stork Twin City Testing Corporation

PROJECT NUMBER: TCT008105P-1 PAGE: 4 of 4

DATE: October 24, 2011

TEST RESULTS:

SOUND ABSORPTION

ASTM C423


General Information

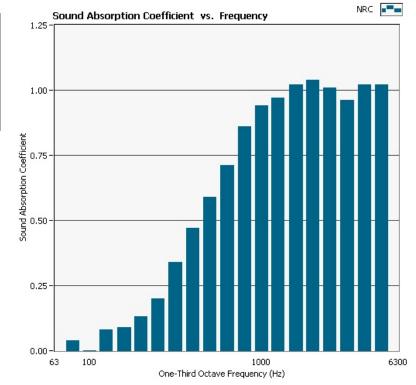
Project No:	ASI-8105-1	
Customer:	Acoustical Surfaces Inc.	
Test Date:	10-21-2011	
Specimen ID:	Test 1	
Specimen Description:	1" Synthetic Fiberboard Mounting Type A	
Specimen Dimensions - Area:	143.25" W x 73.62" H - 73.24 ft²	
Operator:	JMW	

Data Table

	absorption empty (m²)	absorption * sample (m²)	Absorption Coefficient
80	5.37	0.30	0.04
100	5.81	0.00	0.00
125	3.45	0.57	0.08
160	3.45	0.64	0.09
200	3.96	0.86	0.13
250	3.74	1.34	0.20
315	3.59	2.32	0.34
400	3.77	3.18	0.47
500	4.24	4.03	0.59
630	4.46	4.86	0.71
800	4.76	5.83	0.86
1000	4.97	6.40	0.94
1250	5.57	6.63	0.97
1600	6.29	6.95	1.02
2000	7.33	7.05	1.04
2500	8.25	6.88	1.01
3150	9.59	6.55	0.96
4000	11.41	6.97	1.02
5000	13.93	6.91	1.02

Room Conditions





0.70

0.69

^{*} based on an extended plane area of 73.24 ft²