OFFICE ADJUSTMENTS 1.5M ECONOMY



TIPS & TRICKS



We understand better than anyone that as a (smaller) organization it can be difficult to keep up with all the corona measures. In the past weeks we have done a lot of research on how we can most effectively adjust Microlab in times of Corona. We've made several manuals that you can find on our website: microlab.nl/covid19

Wat kan je doen?

- Create your own corona protocol (feel free to use ours)
- Always send visitors the "Microlab Visitor Guides" (available at microlab.nl/covid19)
- → Ensure that all employees have their own workspace
- Disinfect your workspace with spray and paper after use
- → Adjust the layout of your office (or work in shifts)
- Ensure that everyone has their own keyboard and mouse
- → (Temporarily) replace your tableware with disposables
- → Ensure that the rules are hung visibly in the office space
- Place hand sanitizer in your office
- Remove folders and newspapers from your office
- Do not allow visitors to enter your office
- Do not get coffee or tea for each other
- Ensure that everyone follows the rules
- → Place screens between desks

<u>Note:</u> the suspension points for the lamps are not suitable for hanging up screens. Always make sure to contact <u>makers@microlab.nl</u> before hanging up screens.

Need corona-proof materials?

Make it easy for yourself and order screens from fellow members: www.standoutprojects.nl or www.braatvisualcreations.nl

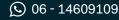
Handy or on a budget?

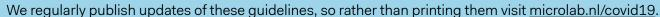
Buy acrylic sheets at www.vleutenbouwmaterialen.nl in Best and hang them up in your office yourself.

Good tips for fellow Microlab members? Please share them on our members LinkedIn.



MAKERS@MICROLAB.NL



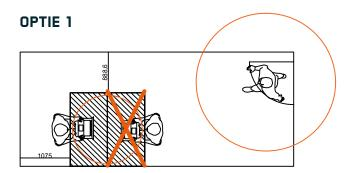






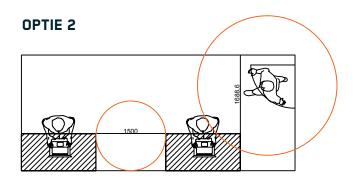
2 PERSOONS KANTOOR





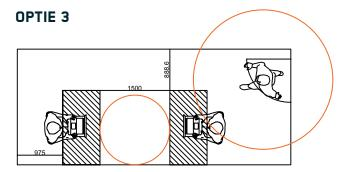
- + You don't have to adjust the space. Just place a cross on the desk that cannot be used.
- You lose 1 space.

Note: make arrangements with colleagues about cleaning and when everyone will be at the office.



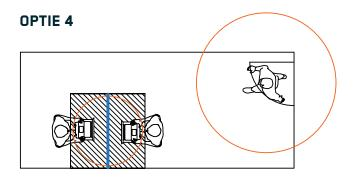
- + Minimal costs and the preservation of workspaces.
- Quite a few adjustments to the space.
 In this variant, some people have to get up to let others walk in and out of the office with enough distance.

Note: remember fire safety when using extension cords!



- + Minimal costs and the preservation of workspaces.
- Quite a few adjustments to the space.
 In this variant, some people have to get up to let others walk in and out of the office with enough distance.

Note: remember fire safety when using extension cords!



- + No need to move furniture and the power grid stays in place.
- Extra costs for hanging up screens.
 In this variant, some people have to get up to let others walk in and out of the office with enough distance.

Note: make arrangements with your colleagues about them moving out of the way when you want to leave the room.

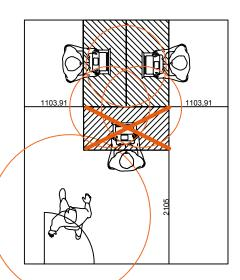




3 PERSOONS KANTOOR



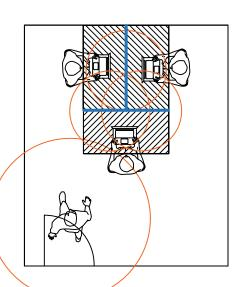
OPTIE 1



- + You don't have to adjust the space. Just place a cross on the desk that cannot be used.
- You lose 1 space.

Note: make arrangements with colleagues about cleaning and when everyone will be at the office.

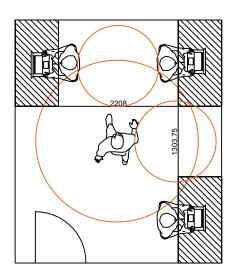
OPTIE 3



- + No need to move furniture and the power grid stays in place.
- Extra costs for hanging up screens.
 In this variant, some people have to get up to let others walk in and out of the office with enough distance.

Note: make arrangements with your colleagues about them moving out of the way when you want to leave the room.

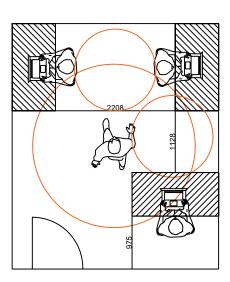
OPTIE 2



- + Minimal costs for placing screens or taking other measures.
- Quite a few adjustments to the space.

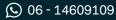
Note: remember fire safety when using extension cords!

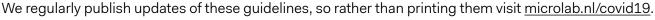
OPTIE 4



- + Minimal costs and the preservation of workspaces.
- Quite a few adjustments to the space.
 Note: remember fire safety when using extension cords!

MAKERS@MICROLAB.NL





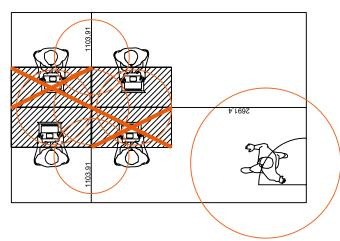




4 PERSOONS KANTOOR



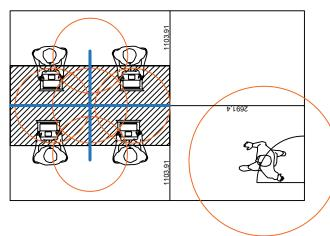
OPTIE 1



- + You don't have to adjust the space. Just place a cross on the desks that cannot be used.
- You lose 2 workspaces.

Note: make arrangements with colleagues about cleaning and when everyone will be at the office.

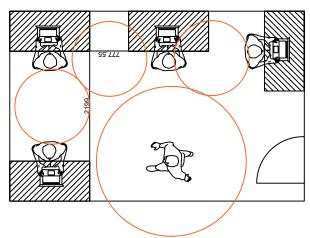
OPTIE 3



- + No need to move furniture and the power grid stays in place.
- Extra costs for hanging up screens.
 In this variant, some people have to get up to let others walk in and out of the office with enough distance.

Note: make arrangements with your colleagues about them moving out of the way when you want to leave the room.

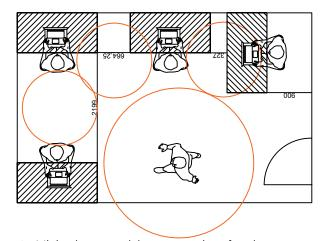
OPTIE 2



- + Minimal costs for placing screens or taking other measures.
- Quite a few adjustments to the space.

Note: remember fire safety when using extension cords!

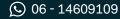
OPTIE 4

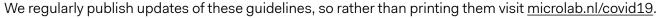


- + Minimal costs and the preservation of workspaces.
- Quite a few adjustments to the space.

Note: remember fire safety when using extension cords!

MAKERS@MICROLAB.NL





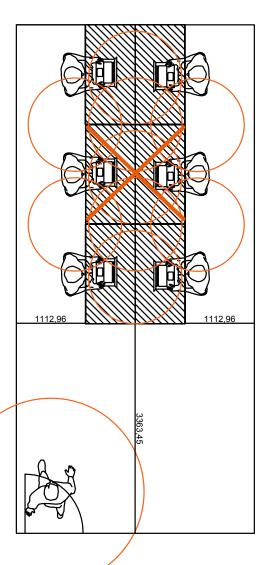




6 PERSOONS KANTOOR



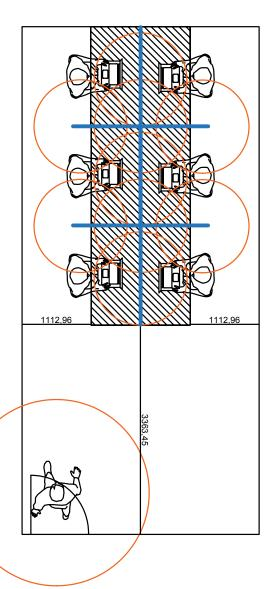
OPTIE 1



- + You don't have to adjust the space. Just place a cross on the desks that cannot be used.
- You lose 2 workspaces.
 In this variant, some people have to get up to let others walk in and out of the office with enough distance.

Note: make arrangements with colleagues about cleaning and when everyone will be at the office.

OPTIE 2



- + No need to move furniture and the power grid stays in place.
- Extra costs for hanging up screens.
 In this variant, some people have to get up to let others walk in and out of the office with enough distance.

Note: make arrangements with your colleagues about them moving out of the way when you want

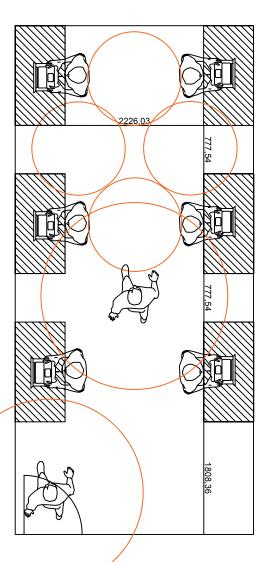




6 PERSOONS KANTOOR



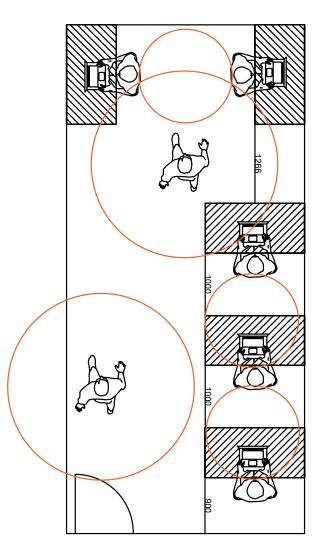
OPTIE 3



- + Minimal costs for placing screens or taking other measures.
- Quite a few adjustments to the space.
 In this variant, some people have to get up to let others walk in and out of the office with enough distance.

Note: remember fire safety when using extension cords!

OPTIE 4



- + Minimal costs and the preservation of workspaces.
- Quite a few adjustments to the space.
 Note: remember fire safety when using extension cords!

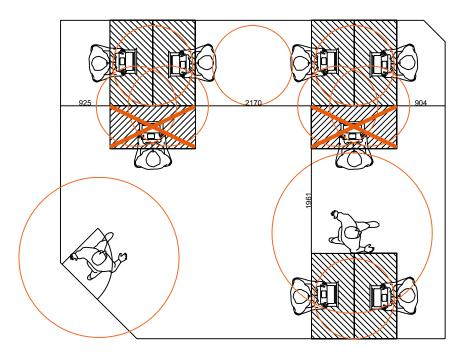




8 PERSOONS KANTOOR



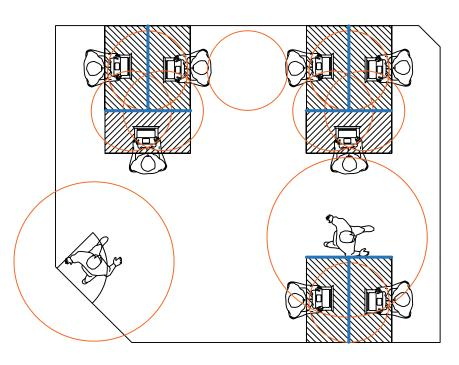
OPTIE 1



- + You don't have to adjust the space. Just place a cross on the desks that cannot be used.
- You lose 2 workspaces.
 In this variant, some people have to get up to let others walk in and out of the office with enough distance.

Note: make arrangements with colleagues about cleaning and when everyone will be at the office.

OPTIE 2



- + No need to move furniture and the power grid stays in place.
- Extra costs for hanging up screens.
 In this variant, some people have to get up to let others walk in and out of the office with enough distance.

Note: make arrangements with your colleagues about them moving out of the way when you want to leave the room.

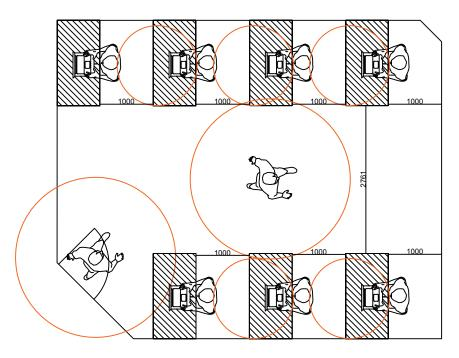




8 PERSOONS KANTOOR



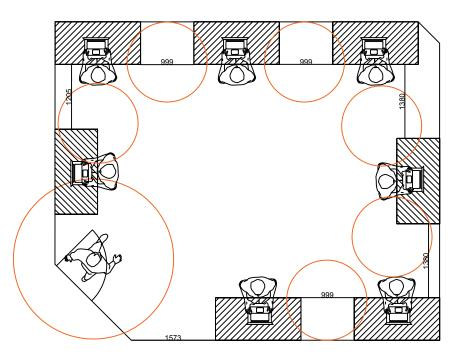
OPTIE 3



- + Minimal costs for placing screens or taking other measures.
- Quite a few adjustments to the space.
 You lose 1 workspace.

Note: remember fire safety when using extension cords!

OPTIE 4



- + Minimal costs for placing screens or taking other measures.
- Quite a few adjustments to the space.
 You lose 1 workspace.

Note: remember fire safety when using extension cords!

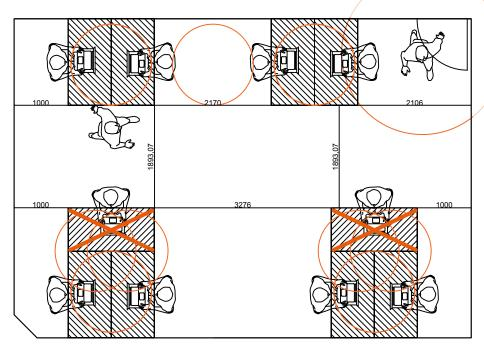


CORONAVIRUS MICROLAB.NL/COVID19

10 PERSOONS KANTOOR



OPTIE 1

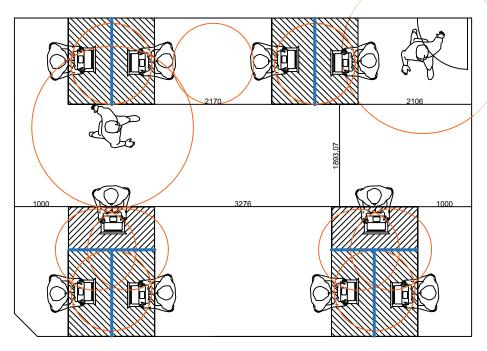


- You don't have to adjust the space.

 Just place a cross on the desks that cannot be used.
- You lose 2 workspaces. In this variant, some people have to get up to let others walk in and out of the office with enough distance.

Note: make arrangements with colleagues about cleaning and when everyone will be at the office.

OPTIE 2



- No need to move furniture and the power grid stays in place.
- Extra costs for hanging up screens.
 In this variant, some people have to get up to let others walk in and out of the office with enough distance.

Note: make arrangements with your colleagues about them moving out of the way when you want to leave the room.

MAKERS@MICROLAB.NL

MICROLAB.NL/COVID19

© 06 - 14609109



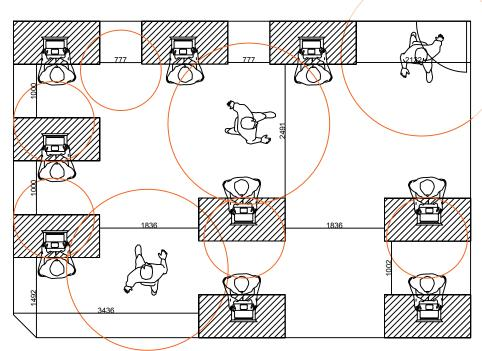




10 PERSOONS KANTOOR



OPTIE 3

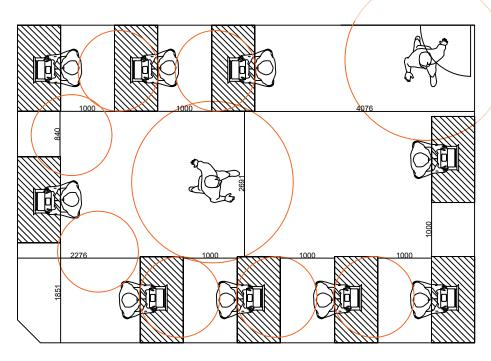


- + Minimal costs for placing screens or taking other measures.
- Quite a few adjustments to the space.
 - You lose 1 workspace.

In this variant, some people have to get up to let others walk in and out of the office with enough distance.

Note: remember fire safety when using extension cords!

OPTIE 4



Minimal costs for placing screens or taking other measures.

Quite a few adjustments to the space.

You lose 1 workspace.

Note: remember fire safety when using extension cords!

MAKERS@MICROLAB.NL

