

MODEL 58TF - INCREMENTAL THRU-BORE ENCODER



FEATURES

58 mm Thru-Bore or Hollow Bore (Blind)
Standard and Metric Thru-Bore Sizes up to 5/8" and 15 mm
Resolution from 1 to 65,536 CPR
Several Flexible Mounting Options
Sealing Options up to IP67
Multiple Connector Options

The Model 58TF Accu-CoderPro™ is a 58 mm thru-bore encoder that is specifically designed for the challenges of an industrial environment. Its advanced set of electronics allow the encoder to be configured to meet your exact application needs. Choose from 6 output types, 32 different waveforms, and select any resolution from 1 to 65,536 CPR (that's 262,144 counts in full quadrature). The Model 58TF is also highly mechanically configurable, with bore options up to 5/8" or 15 mm, several flexible mounting options, multiple connector options, and sealing up to IP67. This versatile thru-bore encoder can go in almost any application.

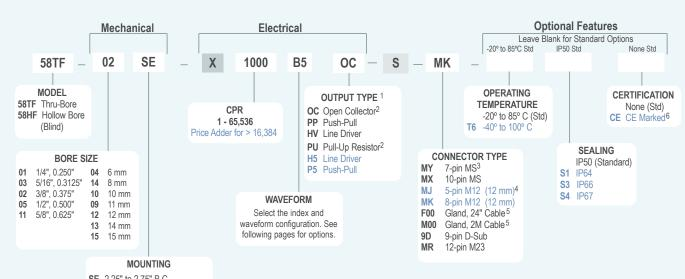
COMMON APPLICATIONS

Motor Control, Conveyors, Elevator Controls, Machine Control, Food Processing, Process Control, Robotics, Material Handling, Textile Machines and all types of Motion Control Feedback

Ø58 mm

MODEL 58TF ORDERING GUIDE

Blue type indicates price adder options. Not all configuration combinations may be available. Contact Customer Service for details.



- SE 2.25" to 2.75" B.C. 3-point Flex Mount
- SH 2.72" to 3.42" B.C. (Block & Pin) Tether Arm Kit
- **SG** 3.50" to 5.90" B.C. (4.5" C-face) Tether Arm Kit
- **SJ** 3.50" to 8.10" B.C. (8.5" C-face) Tether Arm Kit

NOTES:

- 1 All output types are 5V to 30V in/out except H5 Line Driver and P5 Push-Pull output types, which are 5-30VDC in and 5VDC out.
- 2 Open Collector (OC) and Pull-Up Resistor (PU) outputs not recommended for CPR > 8192 and/or frequencies > 150 KHz.
- 3 7-pin MS Connector does not provide Index Pulse Z when selected output is Line Driver (HV or H5).
- 5-pin M12 Connectors only available with Pull-Up, Open Collector, and Push-Pull output types.
- 5 For non-standard English cable lengths enter 'F' plus cable length expressed in feet. Example: F06 = 6 feet of cable. For non-standard metric cable lengths enter 'M' plus cable length expressed in meters. Example: M06 = 6 meters of cable. Frequency above 300 kHz standard cable lengths only.
- 6 Please refer to Technical Bulletin *TB100: When to Choose the CE Mark* at encoder.com.





MODEL 58TF SPECIFICATIONS

Electrical

Input Voltage......4.75 to 30 VDC max. See Output Types for

limitations

Input Current 100 mA max with no output load (65 mA

typical)

Output Format....... Incremental, Programmable. See Waveforms

on following page for options.

Output Types......Line Driver* (HV) – 20 mA max per channel, max freq 1.0 MHz, 5 VDC max at 100° C or

24 VDC max at 85° C.

Line Driver* (H5) – 5-30 VDC in/5 VDC out, 20 mA max per channel, max freq 2.7 MHz,

5 VDC max at 100° C.

Push-Pull (PP) – 20 mA max per channel, max frequency 1.0 MHz, 5 VDC max at 100° C or 24

VDC max at 85° C.

Push-Pull (P5) – 5-30 VDC in/5 VDC out, 20 mA max per channel, max frequency

2.7 MHz, 5 VDC max at 100° C.

Open Collector (OC) – 100 mA max per channel, 200 KHz max freq recommended Pull-Up (PU) – 2.2K ohm internal resistors, 100 mA max per channel, 150 KHz max freq recommended, max temp 85° C at > 24 VDC

*Meets RS 422 at 5 VDC supply

options.

Max Frequency 2.7 MHz subject to RPM restrictions for high

resolution (CPR):

5000 RPM max for CPR 16385 to 32768 and 2500 RPM max for CPR 32769 to 65536

NOTE: Use 5 VDC Line Driver (H5 or HV output

type) to obtain high frequencies.

Electrical Protection .. Overvoltage, reverse voltage, and output short circuit protected. NOTE: Sustained over

or reverse voltage may result in permanent damage.

CE/EMCImmunit

......Immunity tested per EN 61000-6-2:2005 Emission tested per EN 61000-6-4:2007 +

A1: 2011

Rise Time Less than 1 microsecond

Accuracy...... Better than 0.015° or 54 arc-sec from true

position

Mechanical

Max Shaft Speed 6000 RPM. Higher shaft speeds may be

achievable, contact Customer Service.

Shaft Material 303 Stainless Steel Shaft Rotation Bi-directional

Bore Tolerance-0.0000"/+0.001" User Shaft Tolerances

Radial Runout......0.005" max Axial Endplay......±0.030 max

Starting Torque IP50 sealing: 3.0 oz-in typical

IP64 sealing: 4.0 oz-in typical

IP66 or IP67 sealing: 7.0 oz-in typical

Moment of Inertia ... 5.5 x 10⁻⁴ oz-in-sec²

Housing Black non, corrosive finish

Environmental

Weight......10 oz.

Operating Temp-20° to 85° C for standard models

-40° to 100° C for extended temp option

NOTE: For IP66 or IP67 sealing derate max temperature of 100° C

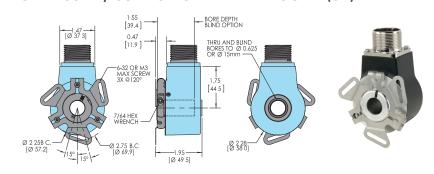
by 4° C for every 1000 RPM above 2000 RPM. Humidity......95% RH non-condensing

Vibration...... 10 to 2000 Hz A 20g (International Standard

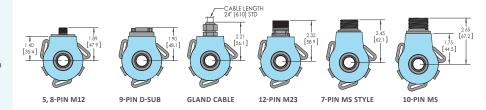
IEC 60068-2-6)

Sealing.....IP50 standard; IP64, IP66 or IP67 optional

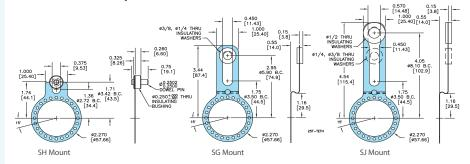
MODEL 58TF / 58HF 3-POINT FLEX MOUNT (SE)



MODEL 58TF / 58HF CONNECTOR OPTIONS



MODEL 58TF / 58HF MOUNTING OPTIONS



All dimensions are in inches with a tolerance of +0.005" or +0.01" unless otherwise specified. Metric dimensions are given in brackets [mm].

WIRING TABLE

For EPC-supplied mating cables, refer to wiring table provided with cable. Trim back and insulate unused wires.

Function	Gland Cable [†] Wire Color	5-pin M12**	8-pin M12**	10-pin MS	7-pin MS HV,H5	7-pin MS PU,PP,OC,P5	9-pin D-sub	12-pin M23
Com	Black	3	7	F	F	F	9	10
+VDC	Red	1	2	D	D	D	1	12
А	White	4	1	А	А	А	2	5
A'	Brown		3	Н	С	-	3	6
В	Blue	2	4	В	В	В	4	8
B'	Violet		5	I	Е		5	1
Z	Orange	5	6	С		С	6	3
Z'	Yellow		8	J			7	4
Case	Green			G	G	G	8	9
Shield	Bare*							
+VDC Sense	-					-		2
Com Sense								11

^{*}CE Option: Cable shield (bare wire) is connected to internal case.

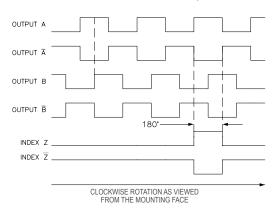
[†]Standard cable is 24 AWG conductors with foil and braid shield.

^{**}CE Option: Use cable cordset with shield connected to M12 connector coupling nut.



EPC STANDARD WAVEFORM (B5)

Additional waveforms available. See below for other options.



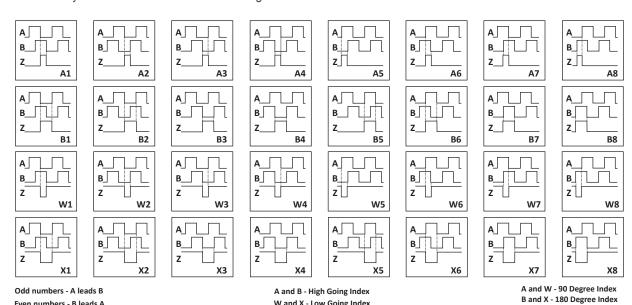
NOTE: ALL DEGREE REFERENCES ARE ELECTRICAL DEGREES. COMPLEMENTARY SIGNALS \bar{A},\bar{B},\bar{Z} APPLY TO LINE DRIVER (HV & H5) OUTPUTS ONLY.



An EPC Thru-Bore Encoder in a common application, mounted on a motor with an SJ Flex Mount

WAVEFORMS

Choose any of these waveforms when ordering.



W and X - Low Going Index

Even numbers - B leads A